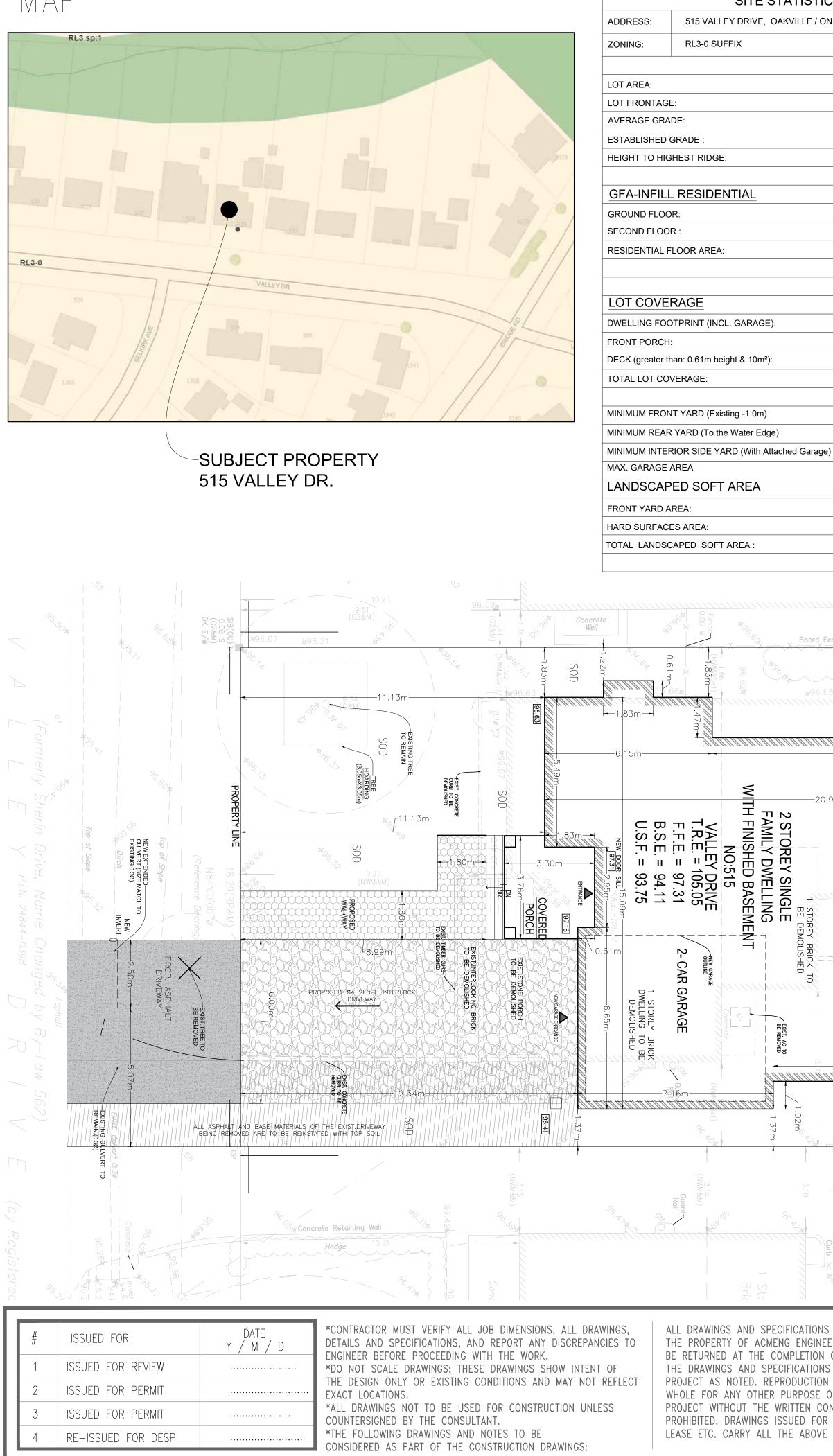
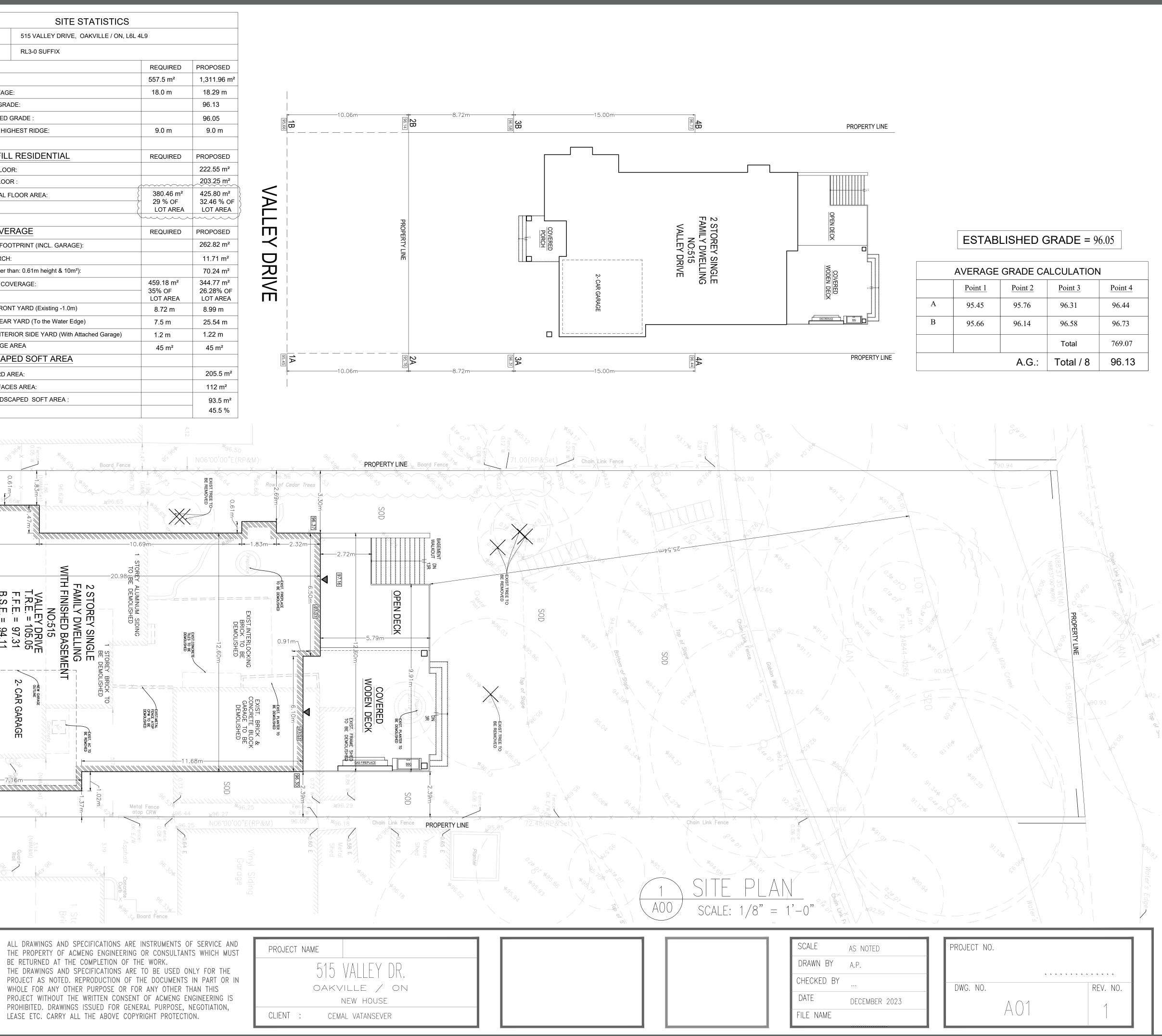


MAP



 \Box



	AVERAGE	GRADE CA	LCULATION	I
	Point 1	Point 2	Point 3	Point 4
А	95.45	95.76	96.31	96.44
В	95.66	96.14	96.58	96.73
			Total	769.07
		A.G.:	Total / 8	96.13

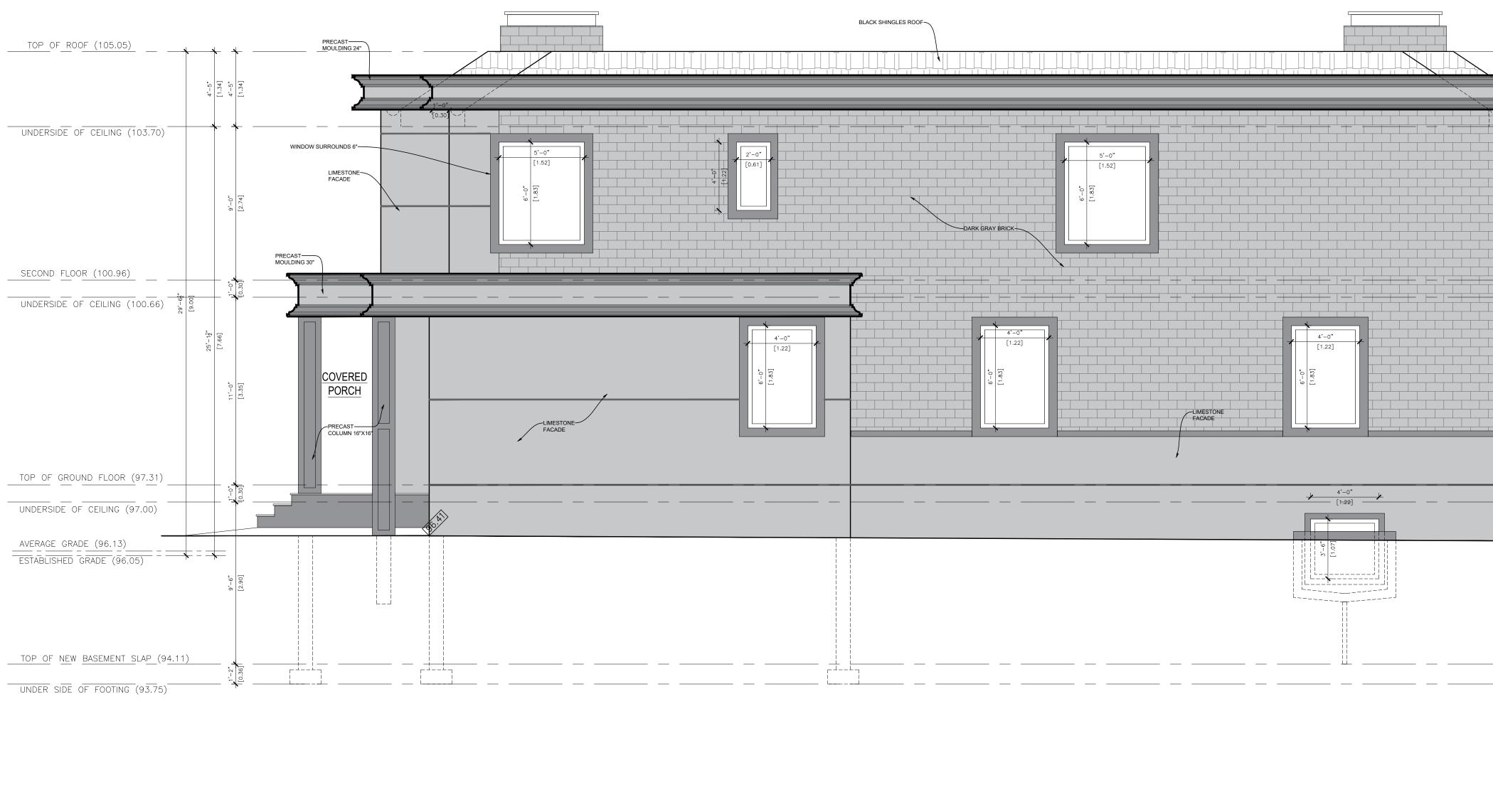


LEFT SIDE ELEVATION A08 SCALE: 1/4" = 1'-0"

ISSUED FOR Y / M / D Details and specifications, and report any discrepancies to engineer before proceeding with the work. The property of acmending 1 ISSUED FOR REVIEW Details and specifications, and report any discrepancies to engineer before proceeding with the work. Be Returned at the communication of the design only or existing conditions and may not reflect exact locations. The property of acmendia 2 ISSUED FOR PERMIT Sales of the design only or existing conditions and may not reflect exact locations. The design only or existing conditions and may not reflect exact locations. Project as noted. reprover the project without the wr project as noted. reprover the construction drawings is the construction drawings: 4 RE-ISSUED FOR DESP The Following drawings and notes to be construction drawings: Lease etc. carry all the construction drawings:
--

PECIFICATIONS ARE INSTRUMENTS OF SERVICE AND MENG ENGINEERING OR CONSULTANTS WHICH MUST COMPLETION OF THE WORK. PECIFICATIONS ARE TO BE USED ONLY FOR THE REPRODUCTION OF THE DOCUMENTS IN PART OR IN TR PURPOSE OR FOR ANY OTHER THAN THIS WRITTEN CONSENT OF ACMENG ENGINEERING IS PROJECT NAME 515 VALLEY DR. oakville / on NEW HOUSE SSUED FOR GENERAL PURPOSE, NEGOTIATION, CLIENT : CEMAL VATANSEVER THE ABOVE COPYRIGHT PROTECTION.

DRAWN BY	A.P.		
CHECKED B	Ý	DWG. NO.	REV. NO.
DATE	DECEMBER 2023		1
FILE NAME		AUO	



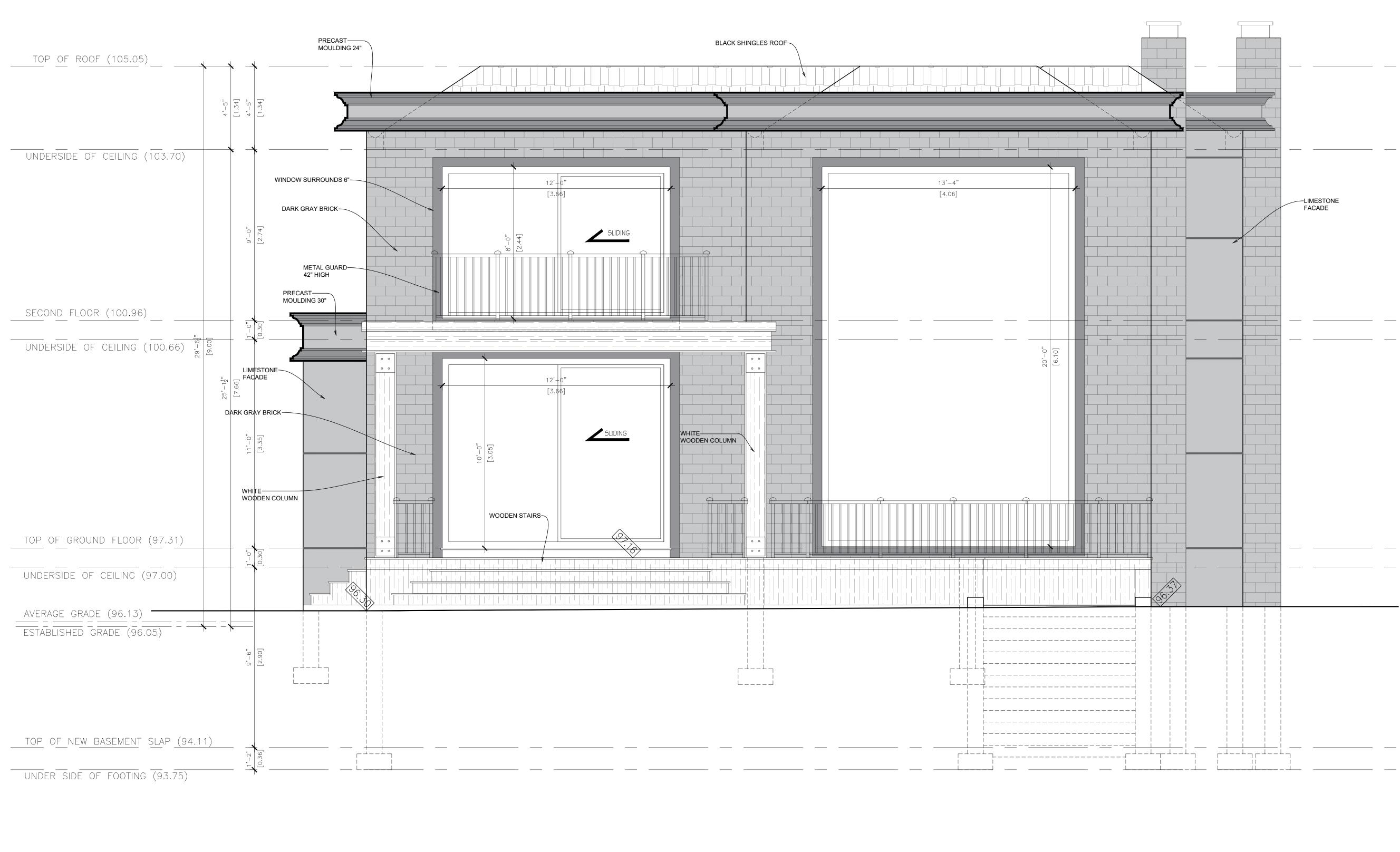
RIGHT SIDE ELEVATION 1 A07 SCALE: 1/4" = 1'-0"

	#	ISSUED FOR	DATE Y / M / D	*CONTRACTOR MUST VERIFY ALL JOB DIMENSIONS, ALL DRAWINGS, DETAILS AND SPECIFICATIONS, AND REPORT ANY DISCREPANCIES TO	ALL DRAWINGS AND SPECIFIC THE PROPERTY OF ACMENG
1	1	ISSUED FOR REVIEW		ENGINEER BEFORE PROCEEDING WITH THE WORK. *DO NOT SCALE DRAWINGS; THESE DRAWINGS SHOW INTENT OF	BE RETURNED AT THE COMP THE DRAWINGS AND SPECIFI
1	2	ISSUED FOR PERMIT		THE DESIGN ONLY OR EXISTING CONDITIONS AND MAY NOT REFLECT EXACT LOCATIONS.	PROJECT AS NOTED. REPROD WHOLE FOR ANY OTHER PUF
1	3	ISSUED FOR PERMIT		*ALL DRAWINGS NOT TO BE USED FOR CONSTRUCTION UNLESS COUNTERSIGNED BY THE CONSULTANT.	PROJECT WITHOUT THE WRIT PROHIBITED. DRAWINGS ISSU
	4	RE-ISSUED FOR DESP		*THE FOLLOWING DRAWINGS AND NOTES TO BE CONSIDERED AS PART OF THE CONSTRUCTION DRAWINGS:	LEASE ETC. CARRY ALL THE
_					

CIFICATIONS ARE INSTRUMENTS OF SERVICE AND NG ENGINEERING OR CONSULTANTS WHICH MUST DMPLETION OF THE WORK. PROJECT NAME 515 VALLEY DR. CIFICATIONS ARE TO BE USED ONLY FOR THE RODUCTION OF THE DOCUMENTS IN PART OR IN oakville / on PURPOSE OR FOR ANY OTHER THAN THIS RITTEN CONSENT OF ACMENG ENGINEERING IS NEW HOUSE SUED FOR GENERAL PURPOSE, NEGOTIATION, CLIENT : CEMAL VATANSEVER THE ABOVE COPYRIGHT PROTECTION.

	DARK GRAY BRICK		
		0 0 0 0	
	REAR DECK		
			WHITE WOODEN COLUMN
			WOODEN COLOMIN
		0 0	
	┍╺┎┍┍┍┍┍┍┍┍┍┍┍┍┍┍┍┍┍┍┍┍┍┍┍┍┍┍┍┍┍┍┍┍		
60.50			
No. N			

DRAWN B	Y A.P.		
CHECKED	BY	DWG. NO.	REV. NC
DATE	DECEMBER 2023	$\wedge \cap \overline{\neg}$	
FILE NAME		AU/	



REAR ELEVATION A06

SCALE: 3/8" = 1'-0"

1ISSUED FOR REVIEW*DO NOT SCALE DRAWINGS; THESE DRAWINGS SHOW INTENT OFTHE DRAWINGS AND SPECIE2ISSUED FOR PERMIT**DO NOT SCALE DRAWINGS; THESE DRAWINGS SHOW INTENT OFTHE DRAWINGS AND SPECIE3ISSUED FOR PERMIT**DO NOT SCALE DRAWINGS ONLY OR EXISTING CONDITIONS AND MAY NOT REFLECTPROJECT AS NOTED. REPRO3ISSUED FOR PERMIT**ALL DRAWINGS NOT TO BE USED FOR CONSTRUCTION UNLESSPROJECT WITHOUT THE WR PROJECT WITHOUT THE WR COUNTERSIGNED BY THE CONSULTANT.PROHIBITED. DRAWINGS ISS LEASE ETC. CARRY ALL TH	#	ISSUED FOR	DATE Y / M / D	*CONTRACTOR MUST VERIFY ALL JOB DIMENSIONS, ALL DRAWINGS, DETAILS AND SPECIFICATIONS, AND REPORT ANY DISCREPANCIES TO	ALL DRAWINGS AND SPECIFIC THE PROPERTY OF ACMENG
2 ISSUED FOR PERMIT EXACT LOCATIONS. WHOLE FOR ANY OTHER PROJECT WITHOUT THE WR 3 ISSUED FOR PERMIT *ALL DRAWINGS NOT TO BE USED FOR CONSTRUCTION UNLESS WHOLE FOR ANY OTHER PROJECT WITHOUT THE WR 4 RE-ISSUED FOR DESP *THE FOLLOWING DRAWINGS AND NOTES TO BE BE LEASE ETC. CARRY ALL TH	1	ISSUED FOR REVIEW		ENGINEER BEFORE PROCEEDING WITH THE WORK. *DO NOT SCALE DRAWINGS; THESE DRAWINGS SHOW INTENT OF	BE RETURNED AT THE COMP THE DRAWINGS AND SPECIFI
3ISSUED FOR PERMIT*ALL DRAWINGS NOT TO BE USED FOR CONSTRUCTION UNLESSPROJECT WITHOUT THE WR PROHIBITED. DRAWINGS ISS THE FOLLOWING DRAWINGS AND NOTES TO BEPROJECT WITHOUT THE WR PROHIBITED. DRAWINGS ISS LEASE ETC. CARRY ALL TH4RE-ISSUED FOR DESP*THE FOLLOWING DRAWINGS AND NOTES TO BEEASE ETC. CARRY ALL TH	2	ISSUED FOR PERMIT			PROJECT AS NOTED. REPROE WHOLE FOR ANY OTHER PUP
4 RE-ISSUED FOR DESP *THE FOLLOWING DRAWINGS AND NOTES TO BE LEASE ETC. CARRY ALL TH	3	ISSUED FOR PERMIT			PROJECT WITHOUT THE WRIT
	4	RE-ISSUED FOR DESP			LEASE ETC. CARRY ALL THE

FICATIONS ARE INSTRUMENTS OF SERVICE AND GENGINEERING OR CONSULTANTS WHICH MUST PROJECT NAME PLETION OF THE WORK. 515 VALLEY DR. ICATIONS ARE TO BE USED ONLY FOR THE DUCTION OF THE DOCUMENTS IN PART OR IN OAKVILLE / ON JRPOSE OR FOR ANY OTHER THAN THIS TTEN CONSENT OF ACMENG ENGINEERING IS NEW HOUSE UED FOR GENERAL PURPOSE, NEGOTIATION, CLIENT : CEMAL VATANSEVER E ABOVE COPYRIGHT PROTECTION.

SCALE AS NOTED DRAWN BY A.P.	PROJECT NO.	
CHECKED BY	DWG. NO.	REV. NO.
DATE DECEMBER 2023 FILE NAME	A06	1



FRONT ELEVATION 1 A05 SCALE: 3/8" = 1'-0"

l	#	ISSUED FOR	DATE Y / M / D	*CONTRACTOR MUST VERIFY ALL JOB DIMENSIONS, ALL DRAWINGS, DETAILS AND SPECIFICATIONS, AND REPORT ANY DISCREPANCIES TO	ALL DRAWINGS AND SPECIFIC THE PROPERTY OF ACMENG
L	1	ISSUED FOR REVIEW		ENGINEER BEFORE PROCEEDING WITH THE WORK. *DO NOT SCALE DRAWINGS; THESE DRAWINGS SHOW INTENT OF	BE RETURNED AT THE COMP THE DRAWINGS AND SPECIFIC
L	2	ISSUED FOR PERMIT		THE DESIGN ONLY OR EXISTING CONDITIONS AND MAY NOT REFLECT EXACT LOCATIONS.	PROJECT AS NOTED. REPROD WHOLE FOR ANY OTHER PUR
L	3	ISSUED FOR PERMIT		*ALL DRAWINGS NOT TO BE USED FOR CONSTRUCTION UNLESS COUNTERSIGNED BY THE CONSULTANT.	PROJECT WITHOUT THE WRIT PROHIBITED. DRAWINGS ISSUE
	4	RE-ISSUED FOR DESP		*THE FOLLOWING DRAWINGS AND NOTES TO BE CONSIDERED AS PART OF THE CONSTRUCTION DRAWINGS:	LEASE ETC. CARRY ALL THE
			_		

IFICATIONS ARE INSTRUMENTS OF SERVICE AND PROJECT NAME G ENGINEERING OR CONSULTANTS WHICH MUST MPLETION OF THE WORK. 515 VALLEY DR. CIFICATIONS ARE TO BE USED ONLY FOR THE RODUCTION OF THE DOCUMENTS IN PART OR IN oakville / on PURPOSE OR FOR ANY OTHER THAN THIS RITTEN CONSENT OF ACMENG ENGINEERING IS NEW HOUSE SUED FOR GENERAL PURPOSE, NEGOTIATION, CLIENT : CEMAL VATANSEVER E ABOVE COPYRIGHT PROTECTION.

SCALE	AS NOTED	PROJECT NO.	
DRAWN BY	A.P.	- 6.	
CHECKED E		DWG. NO.	REV. NO.
DATE	DECEMBER 2023		1
FILE NAME		CUA CUA	